

# Welcome to Cadbury World!

As you explore the exhibition, answer as many of the questions on these sheets as you can. All the solutions are there for you to find, you just have to look, listen and learn!



# **Tropical Mayan rainforest**

# You are now exploring the times of the Maya Indians.

The earliest record of chocolate was over fifteen hundred years ago in the Central American rain forests. The tropical conditions in the forest provide the ideal climate for the plant from which chocolate is made - the cocoa tree.

# Can you find Central America on the map opposite?

The Mayan people used the precious cocoa beans which they took from the pods to trade for food and other valuable resources. Look for this trade board in the Mayan forest.



#### Imagine you are a Mayan trader. You are trading resources for cocoa beans. You need to answer the following questions using the trade board.

How many cocoa beans would you trade for: 10 pumpkins 100 pumpkins?



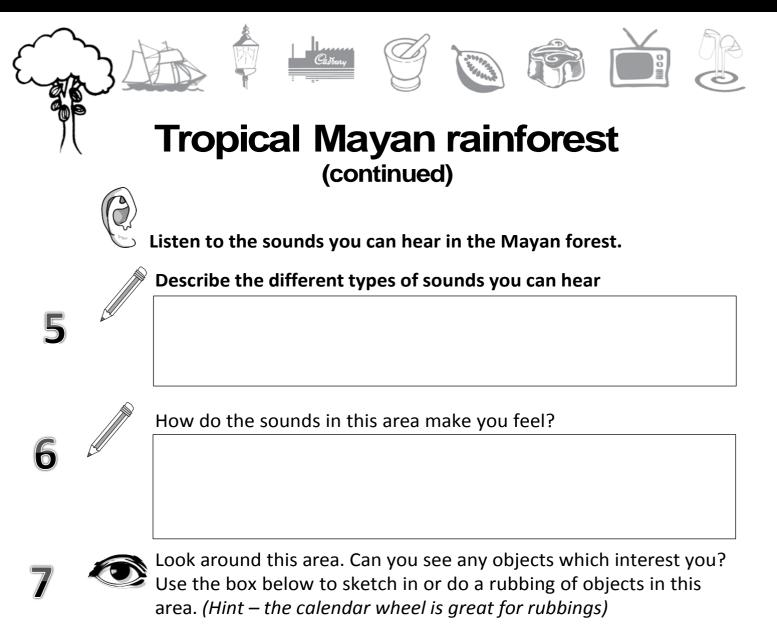
You have 100 cocoa beans, how many rabbits could you trade?

A Mayan comes to see you with 268 beans. What could he trade for?



A Mayan wants to trade for 5 pumpkins and 2 rabbits. How many beans do they need?









The Aztec people also used cocoa beans in their everyday lives. Like the Mayan people, the Aztecs enjoyed drinking chocolate produced from the cocoa bean. It was not like the chocolate we drink today as they added things like chilli for extra flavour:

In 1519 the Spanish arrived and the Aztec people introduced them to drinking chocolate. The Spanish invaded the Aztecs and took many jewels, trinkets and foods back to Europe with them. The cocoa bean and chocolate drinks were also taken.

Sook at the scene in front of you.



Draw or describe what is going on between the Aztecs and the Spanish people. Think about how they are different, their costume and the way they are standing.

Spanish invaders	Aztecs







You are now in an old-fashioned street area. Use your observation skills to answer these questions -

Which two British cities can you see directions for?

Find Whites Chocolate House. Look for the following information -



<sup>2</sup> When did Whites Chocolate House open?

Why did people go to the Chocolate House?

There are lots of buildings in this street. Find three shops and write down some of the things they sell in their windows.

NAME:	NAME:	NAME:
SELLS:	SELLS:	SELLS:



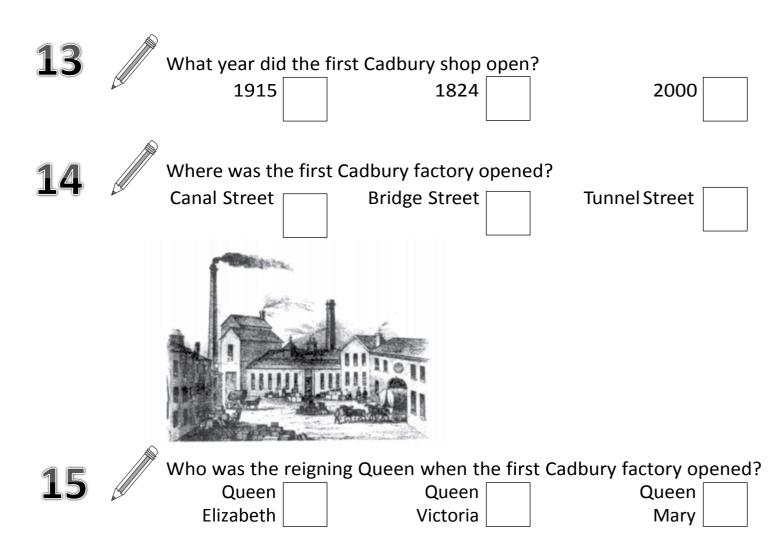
			Caðbury	AND	Î		Je O
--	--	--	---------	---	---	--	---------

# Cadbury in Birmingham

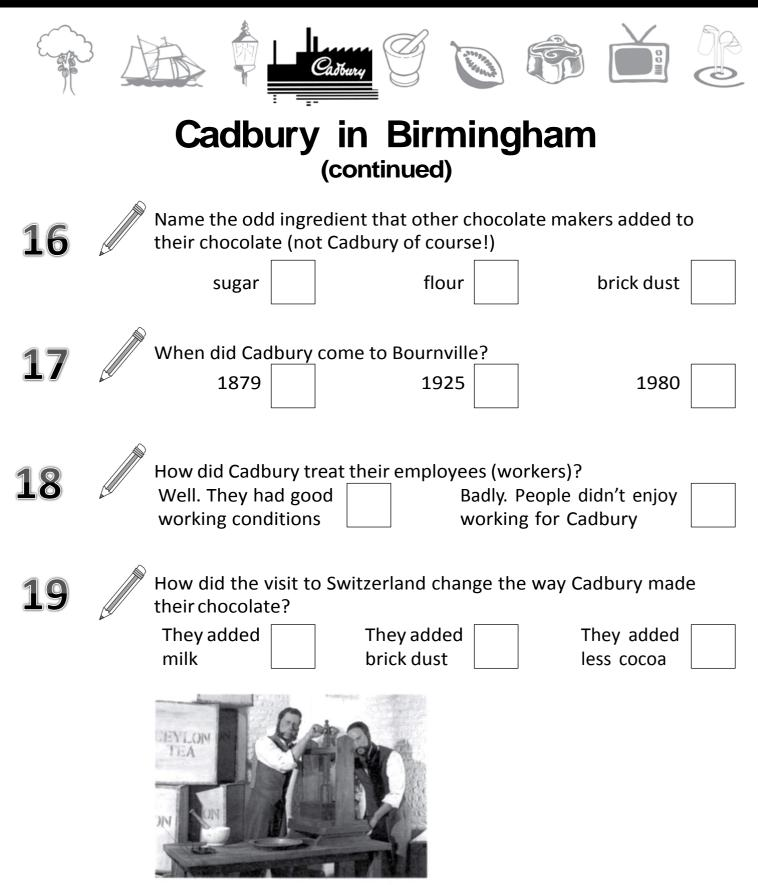


Watch and listen to the video about how the Cadbury business began and how the local community has changed since the Cadbury factory arrived in Bournville.

Try and answer these multiple choice questions about Cadbury's history as you watch.









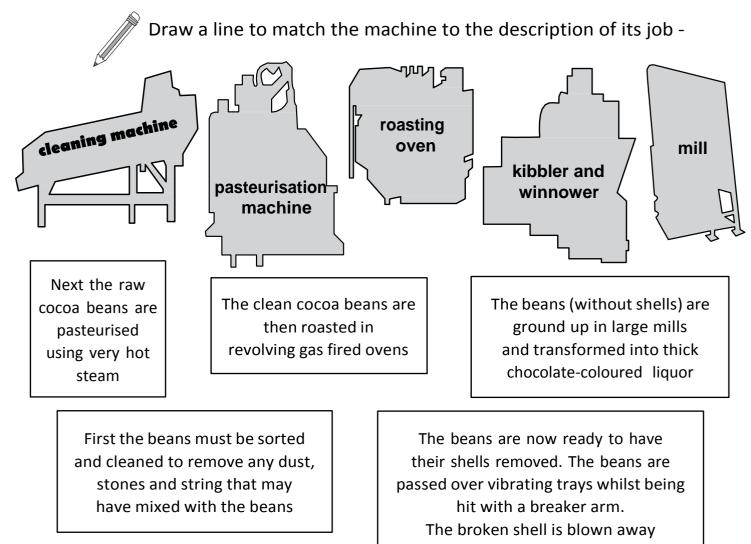


# 20

You have just watched a video explaining how chocolate is produced from cocoa bean to bar.

Here are some pictures of the 5 machines which sort and prepare the cocoa bean before the chocolate making process begins. Unfortunately the professor has dropped them and mixed them all up so we don't know what job each machine does.

#### Can you match each machine with its job?

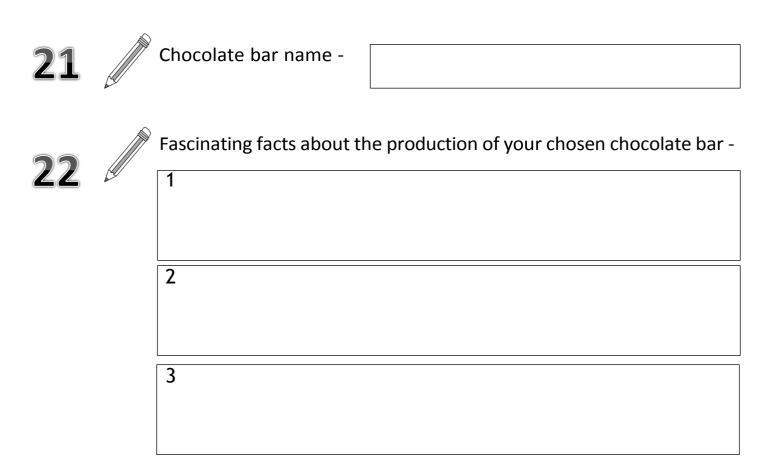






Your group needs to find a computer screen. You can look at the different methods used to make some of our favourite chocolate bars.

Choose a chocolate bar from the menu on the screen then write down 4 fascinating facts you find out about the chocolate you have chosen.

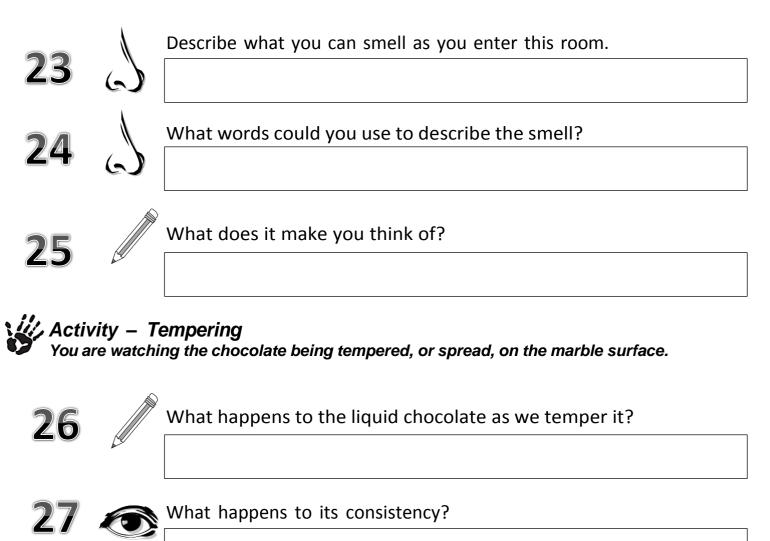




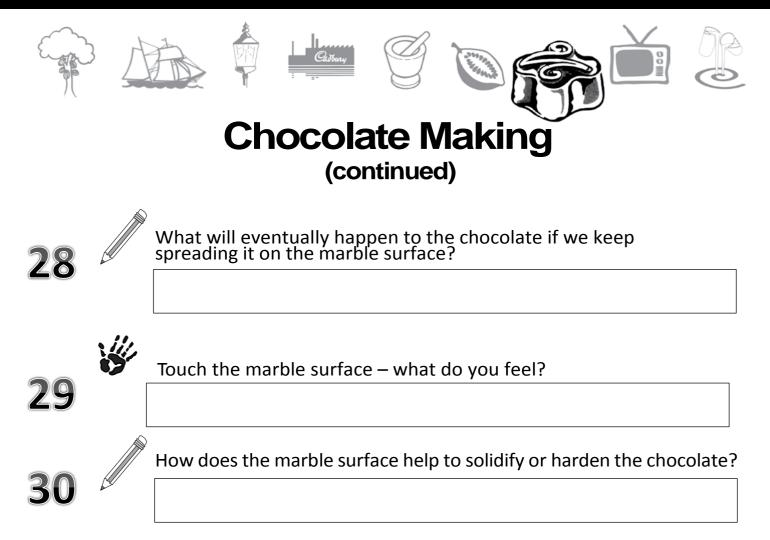


# **Chocolate Making**

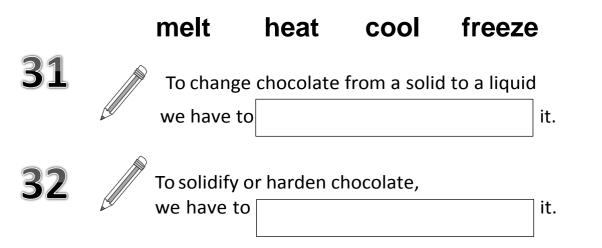
In this part of the exhibition you will see some of the ways chocolate is hand made or decorated.







Complete these sentences choosing from these words -













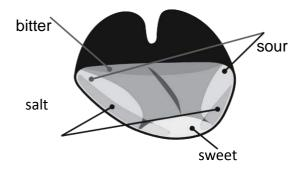




# **Chocolate Making**

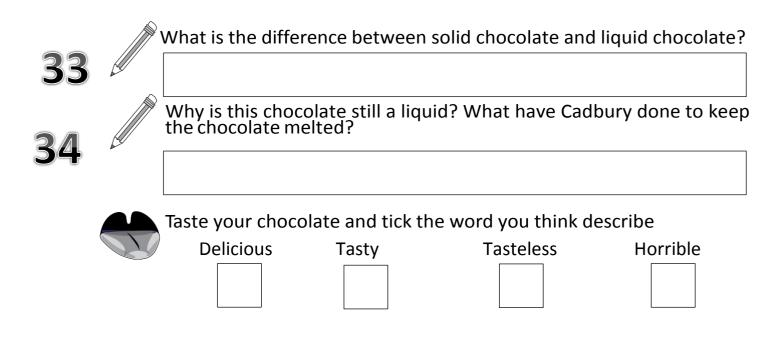
The chocolate you see here has never been solidified. This means it has only ever existed as a liquid because it has been heated and kept warm.





Your mouth contains around 10,000 taste buds, most of which are located on and around the tiny bumps on your tongue.


You will use your taste buds to taste the liquid chocolate after answering the following questions -



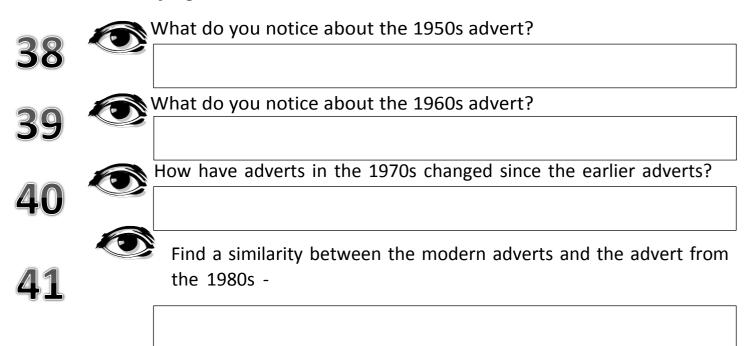


In this area of the exhibit you will see adverts for Cadbury chocolate products from the 1950s till the modern day. As you watch the adverts write down or draw anything you notice is different or similar to the adverts you see on television today.

Think about these things as you watch: The people or animal advertising -



The music or jingles that are used in the advert.







# Design your own chocolate bar

Use this page to design a fantastic new product.

42





The Cadbury World Chocolate Experience has been devised by teachers to provide a flexible resource to support Key Stage II class visits to this unique exhibition.

Pre-visit preparation will not only increase the children's enjoyment of their visit, but will make the experience more meaningful. Provision of clipboards for children completing the trail is advisable as there are few places for them to lean on to write or draw. Encourage the class to look carefully around the exhibition above, below and at eye level for the answers. Answers may be heard on the commentary so careful listening is also important.

Ideas for work back in the classroom after a visit to Cadbury World:

# Literacy Links

- Diary writing in role as worker (past or present) in the Cadbury Factory.
- Drama links with the above both would need additional input on working conditions and life in early 1900s.
- Slogan writing children design their own chocolate bar and write slogans/persuasive adverts/ posters etc.
- Storyboard creation of television advert (as seen in the Coronation Street section of exhibit)
- Recipe writing write a recipe for your own chocolate bar.
- Report writing the life of the cocoa bean/the chocolate making process.
- Write and perform a 1950s-style advert
- Use flash/ICT to produce a modern day advert using animation techniques.
- Legend writing links with Mayan story of the God Quetzalcoatl.

#### Maths Links:

- Packaging and nets of chocolate boxes and packets. (DT design the packaging for your own chocolate)
- Word problems including facts from the packaging plant. Examples below:
- A 3km roll of wrapping foil lasts 40 minutes. How long would 30km of foil last?
- If the machines can produce 300 chocolate bars in 1 minute, how many bars would they produce in:
- 10 minutes?
- 20 minutes?
- How long would it take for the machines to produce 12,000 bars of chocolate?
- If the Cadbury factory makes 124 tonnes of chocolate in 24 hours (1 day) how many tonnes would they make in a week?
- If the Cadbury factory makes 124 tonnes of chocolate in 24 hours (1 day) can you work out how many kg of chocolate this would be?
- A chocolate bar travels \_km from mould to outer. How far is this in metres?
- How far in metres would 10 bars of chocolate have travelled?

and so on...







# Teacher's notes (continued)

# Geography:

- Use maps of the local area before Cadbury arrived in 1879. Compare these with maps of the area once Cadbury had arrived and established community Highlight changes that occurred in the area eg: churches, schools, housing and other facilities.
- Walk around Bournville Village what evidence of Cadbury can we see other than the factory?
- Research why did Cadbury choose Bournville transport links
- Links with Ghana where is it in the world? What route does the cocoa take from Ghana to arrive at the Bournville factory?
- Cadbury and fresh water project with Ghana look in more detail at why Cadbury started up this type of project.

# **History:**

- Look at history of work in the local area. Compare different kinds of trades and jobs that people did.
- Workforce reforms Look at Cadbury as an employer. Working conditions and treatment of employees. Compare the benefits of working for Cadbury with other employers.
- The history of transport look at the different vehicles used over the ages to transport the Cadbury products from 1900 to the modern day.

# Art Links:

- Art work for adverts and posters.
- Head dress and costume design particularly fits in with Year 6 headwear topic what a performance could use Mayan head dress as inspiration?

# PE:

- Use the robotics/ machines in the factory as stimulus. Children can put together a production line using dance and movement.
- Tribal dance Mayan history lends itself to this.

#### **Music:**

- Use the music heard in the Mayan area as stimulus. Children create their own compositions based on this.
- Children could be given parts of chocolate making history and compose a piece to represent time and events.
- Robotic/ machinery composition.
- Children could compose a piece describing the preparation of the cocoa bean the machinery part using vibration and roasting etc.



Linden Road, Bournville, Birmingham, B30 2LU www.cadburyworld.co.uk Booking line: 0845 450 3599